



38DBL



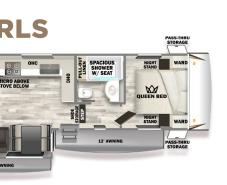



SCAN THIS CODE FOR MORE DETAILS.


TORAGE

FORESTRIVERINC.COM/SABRE

SPECIFICATION DEFINITIONS:: GVWR (Gross Vehicle Weight Rating) - is the maximum permissible weight of the unit when fully loaded. It includes all weights, inclusive of all fluids, cazgo, optional equipment and accessories. For safety and product performance do NOT exceed the GVWR. GAWR (Gross Axle Weight Rating) - is the maximum permissible weight, including cazgo, fluids, optional equipment and accessories that can be safely supported by a combination of all axles. UVW (Unloaded Vehicle Weight)* - is the typical weight including cazgo, fluids, optional equipment or dealer include cazgo, fluids, optional equipment and accessories. Estimated accessories. Estimated average based on standard build optional equipment. CCC (Cazgo Carrying Capacity)**- is the amount of weight analishe for fresh potable weter, cazgo, additional optional equipment and accessories. CCC is equal to GVWR ministry. We variable (CCC should accommodate fresh potable water, cazgo, additional optional equipment and accessories. CCC is equal to GVWR ministry. We variable (CCC should accommodate fresh potable water, cazgo, additional optional equipment and accessories. CCC is equal to GVWR ministry. We variable (CCC should accommodate fresh potable water, cazgo, additional optional equipment and accessories. CCC is equal to GVWR ministry. We variable (CCC should accommodate fresh potable water, cazgo, additional optional equipment and accessories. Scale water (8.3 lbs per gallon). Before filling the fresh water tank, empty the black and gay tanks to provide for more cargo capacity.** Estimated average based on standard build optional equipment and accessories. Scale water (8.3 lbs per gallon). Before filling the fresh water tank, empty the black and gay tanks to provide for more cargo capacity.** Estimated average based on standard build optional equipment and accessories. Scale water (8.3 lbs per gallon), accessories are cargo capacity.** Estimated average based on standard build optional equipment and accessories. Scale water (8.3 lbs per gall







Hitch 1,350 1,840 2,280 2,225 1,925 2,055 2,485 2,750 2,235 2,140 UVW 7,903 10,423 11,858 12,268 12,158 12,963 12,283 12,203 13,183 12,840 CCC 2,247 2,850 2,742 2,800 2,800 2,800 2,800 2,807 3,052 2,800											
UVW 7,903 10,423 11,858 12,268 12,158 12,963 12,283 12,203 13,183 12,84 CCC 2,247 2,850 2,742 2,800 2,800 2,800 2,800 2,867 3,052 2,800 Length 29'10" 34'10" 39'11" 41'1" 43'2" 43'2" 42' 42'9" 43' 43'1" Height 12'8" 13'5"		25RLS	32GKS	33RLP	36FLX	36ML	36DBB	37FLH	37FLL	37RVMILES	38DBL
CCC 2,247 2,850 2,742 2,800 2,800 2,800 2,800 2,800 2,800 2,800 2,867 3,052 2,800 Length 29'10" 34'10" 39'11" 41'1" 43'2" 43'2" 42' 42'9" 43' 43'1" Height 12'8" 13'5	Hitch	1,350	1,840	2,280	2,225	1,925	2,055	2,485	2,750	2,235	2,140
Length 29'10" 34'10" 39'11" 41'1" 43'2" 43'2" 42' 42' 42'9" 43' 43'1" Height 12'8" 13'5" 13	UVW	7,903	10,423	11,858	12,268	12,158	12,963	12,283	12,203	13,183	12,848
Height 12' 8" 13' 5"	CCC	2,247	2,850	2,742	2,800	2,800	2,800	2,800	2,867	3,052	2,800
Width 96" 49" 49	Length	29'10"	34'10"	39' 11"	41' 1"	43' 2"	43' 2"	42'	42'9"	43'	43'1"
Fresh Tank 49 49 49 49 49 49 49 49 49 49 49 49 49 49 49 49 60 76 76 76 114 94 76 68 106	Height	12' 8"	13' 5"	13' 5"	13' 5"	13' 5"	13' 5"	13' 5"	13' 5"	13' 5"	13' 5"
Grey Tank 30 60 76 76 76 114 94 76 68 106	Width	96"	96"	96"	96"	96"	96"	96"	96"	96"	96"
	Fresh Tank	49	49	49	49	49	49	49	49	49	49
Black Tank 30 30 38 38 38 76 76 38 38 68	Grey Tank	30	60	76	76	76	114	94	76	68	106
	Black Tank	30	30	38	38	38	76	76	38	38	68



PRE-DELIVERY INSPECTION FACILITY

20,000 square feet of quality assurance. The bare essentials for a premium product. This state-of-the-art facility gives immediate daily feedback to production for quality assurance in every unit built.



24/7 EMERGENCY **ROADSIDE ASSISTANCE** WITH VEHICLE PURCHASE*

TOWING JUMP-STARTS TIRE CHANGES FLUID DELIVERY LOCKOUT **SERVICE**

WINCH-OUT MOBILE MECHANIC **TECHNICAL SUPPORT** DEALER LOCATOR **SERVICES**



*VALID FOR 1 YEAR FROM DATE OF PURCHASE





WWW.FORESTRIVERINC.COM/SABRE

All information contained in this brochure is believed to be accurate at the time of publication. However, during the model year, it may be necessary to make revisions and Forest River, Inc., reserves the right to make all such changes without notice, including prices, colors, materials, equipment and specifications as well as the addition of new models and the discontinuance of models shown in this brochure. Therefore, please consult with your Forest River dealer and confirm the existence of any materials, design or specifications that are material to your purchase decision. Litho. U.S.A FOR 2648 P&W: 2024.10.23

Standard Sabre Packages

CONVENIENCE PACKAGE

- > 50 Amp Detachable Marine Style Power
- > Electric Auto-Level System
- > Heated, Forced Air Underbelly w/ **Enclosed Gate Valves**
- > PVC Roof Membrane
- > Thermal Foil Protective Barrier
- > Universal Docking Station w/ Black Tank Flush and Shower
- > Vacuum Bond Laminated Sidewalls and Slide Outs
- > Two Adjustable Power Awnings w/t LED Lighting (NA 37FLL)
- > Aluminum Wheels w/ EZ Lube Hubs
- > Detachable & Adjustable Stable Steps (Primary Entrance)
- > Convenient Sewer Hose Storage
- > Exterior TV Hookup w/ Co-Ax Connection
- > Friction Hinge Entry Door
- > High Gloss Gel-coat Front Cap w/ LED Lighting
- > Outdoor LP Quick Connect
- > Tire Pressure Safety Sensors
- > Large Folding Entry Assist Handle (Main Entrance)
- > Rear Ladder Prep
- > Solar Reflective Windows
- > Black Glass Entry Door
- > Tankless Water Heater
- > Dual Campsite Power Awnings (NA 37FLL)

BISTRO KITCHEN PACKAGE

- > Colossal 12V Fridge w/ French Doors
- > Solid Surface Countertops (NA 26BBR, 25RLS)
- > Real Wood Lumbercore Cabinetry
- > 30" Convection Air Fryer Microwave (NA 26BBR, 25RLS)

- > 17" Air Fryer Oven (26BBR, 25RLS Only)
- > Workstation Farm Sink
- > Lighted Pantry w/ Motion Sensor Lighting (NA 26BBR, 25RLS)
- > High Rise Pulldown Kitchen Faucet w/ Spring Spout
- > Ceiling Fan (NA 26BBR, 25RLS)
- > Ambient Accent Lighting (Kitchen & Living Area)
- > Black Opal Appliance Accents
- > Tuscan Wine Rack
- > Spacious Hidden Pantry

ULTIMATE COMFORT PACKAGE

- > Zebra Shades (Main Living Area & Kitchen)
- > Twin 15K BTU Ducted Air Conditioners w/ Thermostat (26BBR, 25RLS, Single 15k)
- > Bathroom Skylight (NA 37FLL)
- > Porcelain Stool (NA 26BBR, 25RLS)
- > Mockstatic Fan
- > Tri-Fold Sleeper Sofa
- > Soft Ambient Décor Pendant Lighting
- > Camper King Bed (NA 26BBR, 25RLS)
- > Over-Sized Bed Slides (NA 26BBR, 25RLS)
- > Large Residential TV
- > Linoleum Flooring (Main Floor & Upper Deck)
- > Dual High Output Charging Ports Throughout
- > Exclusive MK Design Home Residential Collection
- > Residential 5/8' Tongue & Groove Plywood Floor Decking
- > Washer/Dryer Prep (NA 26BBR, 25RLS)
- > Over-Sized Slider Windows



YOUR SABRE DEALER